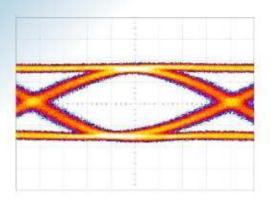
SHF Communication Technologies AG



Wilhelm-von-Siemens-Str. 23D • 12277 Berlin • Germany

Phone ++49 30 / 772 05 10 • Fax ++49 30 / 753 10 78

E-Mail: sales@shf.de • Web: http://www.shf.de





Datasheet SHF 47100B

O/E Conversion Module









Description

The SHF 47100B is a module which converts optical signals with a bit rate up to 50 Gbps into electrical signals. Broadband RZ and NRZ operation is possible and the wide output dynamic range combined with excellent pulse behaviour makes the device ideal for OEM applications and optical system research. The compact design of the SHF 47100B broadband optical ASK receiver is well suited for system prototyping. Combined with the excellent output signal quality, the high conversion gain of 170 mV / mW offers very good optical sensitivity. The built-in power monitor output can be used to measure the optical input power of the receiver.

Features

- Broadband operation up to 50 Gbps
- High optical sensitivity
- Wide output dynamic range
- NRZ and RZ operation
- High output saturation suitable for 2R regeneration
- Ideal for OEM applications and optical system research
- Excellent pulse behaviour
- Unsurpassed high power handling capability
- High responsivity
- Built-in power monitor to measure the optical input power

Applications

- R&D for optical communication systems up to 50 Gbps
- Microwave photonics
- Characterization of high speed optical components

Options

- Various optical connectors at the input available on request. Please specify with the order
- The standard configuration is a single mode fiber at the input of approximately 1 m length and an FC/PC optical connector.





Parameter	Unit	Min.	Тур.	Max.	Conditions			
Optical and Electrical								
Electrical Connector Type at the output			50 Ω		1,85 mm (V-compatible) male			
Optical Connector Type at the Input					FC/PC, other types on request			
Wavelength range		C	and L band					
High frequency 3dB point	GHz	30						
Low frequency 3dB point	kHz			30				
Conversion gain	mV / mW	150	170		at 1550 nm			
Optical return loss	dB	24	28		without optical connector			
Optical PDL @ 1550 nm	dB		0.3	0.5				
Output electrical reflection (S22)	dB			-10				
Receiver sensitivity @ 2 ³¹ -1 PRBS, measured at 40Gbps with BER of 10 ⁻⁹	dBm		-7		measured with SHF 12100 BPG+ SHF 46210 TX and SHF 11100 EA			
Input optical signal overload	mW			10	mean power			
Output saturation voltage (peak-peak)	V		3					
Output rise and fall times (10-90 %)	ps		9					
Output timing jitter <rms></rms>	ps			0.8	measured on RZ signal (see below)			
Power detector output conversion factor	mV / mW		400		NRZ			
Absolute maximum ratings	.							
Optical input power	dBm			13	CW			
General								
Power supply	V	5.2		10				
Supply current	Α		0.3					
Power consumption	W	1.6						

SHF reserves the right to change specifications and design without notice - SHF 47100B, Revision 1.0, 1/Mar/06

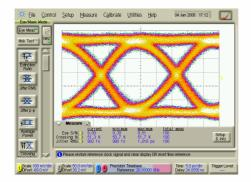




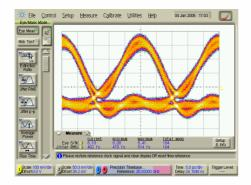
Parameter	Unit	Min.	Тур.	Max.	Conditions
Operating temperature	$\mathcal C$	0		40	
Storage temperature	$\mathcal C$	-20		80	
Dimensions	mm				48x45x13.2 without connectors

Output Waveforms

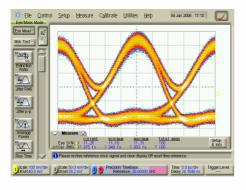
Pattern generated by SHF 12100 BPG and SHF 46210 TX to generate NRZ and RZ optical signals. Output detected by SHF 47100B and displayed on Agilent DCA 86100 A with 70 GHz sampling head. All patterns used are PRBS with a length of 2³¹-1.



NRZ output signal
40 GBit/s , 2³¹-1 pattern length



RZ output signal 40 GBit/s, 2³¹-1 pattern length

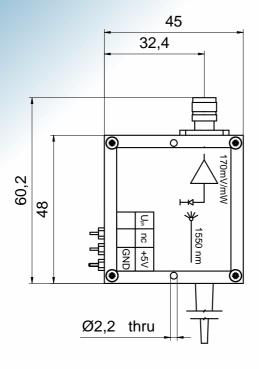


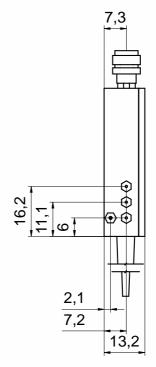
CS-RZ output signal
40 GBit/s , 2³¹-1 pattern length

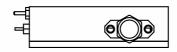


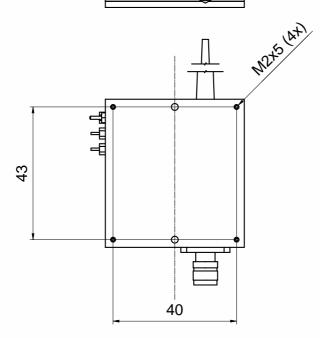


Module Outline









All dimensions imm

SHF reserves the right to change specifications and design without notice - SHF 47100B, Revision 1.0, 1/Mar/06

